



# **MASTERMIX**<sup>®</sup> New generation of thermostatic mixers

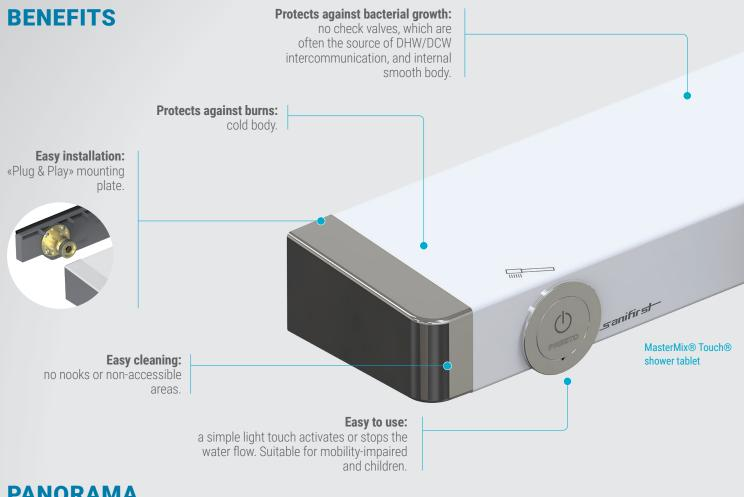
# CONTROL THE RISKS OF BURNS AND INFECTION WITH MASTERMIX® TECHNOLOGY



FRENCH TAPWARE FOR INTENSIVE USE AND CHALLENGING ENVIRONMENTS

Master M: X.

# **LOVE WATER SAFELY** NEW GENERATION OF SANIFIRST® THERMOSTATIC MIX



## **PANORAMA**



PRESTOTEM® 2 TOUCH®



Mechanical shower tablet - downward outlet

TOUCH shower tablet - downward outlet



Wall-mounted version - downward outlet



Wall-mounted version - upward outlet



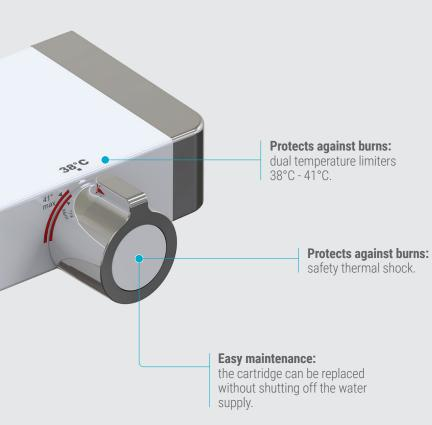
Single-hole version - dual control



Single-hole version - with pull-out spray shower head

ERS

## Master**MX**





## **FOR WHICH AUDIENCE?**

The MasterMix<sup>®</sup> is designed for healthcare establishments and facilities for the elderly or young children:

- Hospitals
- Clinics
- Nurseries
- Maternity units
- Nursing homes
- Retirement homes
- **...**



Downward spout



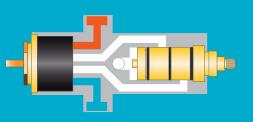
Upward spout



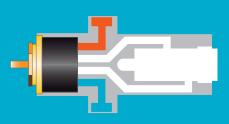
Accessorles

## **MASTERMIX® PATENT**

A dual securing of the users thanks to unique anti-scalding and anti-bacterial proliferation systems.



Mixer in closed position NO RISK OF CROSS-CONNECTION



Removable cartridge
NO NEED TO SHUT-OFF THE WATER SUPPLY



5 ----

Designation	
PRESTOTEM® 2 MasterMix® du	al control with hand-held shower
PRESTOTEM® 2 TOUCH® Maste	erMix®
PRESTOTEM <sup>®</sup> 2 TOUCH <sup>®</sup> Maste	erMix <sup>®</sup> with hand-held shower
PRESTOTEM® 2 MasterMix® wi	th dual control and reverser
Mechanical shower tablet - dow	vnward outlet
TOUCH shower tablet - downwa	ard outlet
Wall-mounted version - downwa	ard outlet

*Flow rate* 8 I/min at 3 bar *Ref.* 88856 88858 88860 88866 6 l/min at 3 bar 
 6 I/min at 3 bar
 88860

 8 I/min at 3 bar
 88866

 Factory setting: 9I/min at 3 bar
 75708

 8 I/min at 3 bar
 75700
 Factory setting: 9l/min at 3 bar 75700 Factory setting: 9l/min at 3 bar 75702

ACCE	SSORIE	5

**SHOWER RANGE** 

75704
75705
75706
13/00

Downward spout -projection 200 mm Upward spout - projection 125 mm Ergonomic flow rate lever - length 120 mm

Wall-mounted version - upward outlet

Design PREST

WASHBASIN WITH THERMOSTATIC MIXERS Wall-mounted version - Downward outlet and spout, ergonomic flow rate lever. For washbasin or scrub-up trough

Ť

A

1

鳵



### WASHBASIN RANGE

ĸ

Designation	FLow rate - Factory setting	Ref.
Wall-mounted version - downward outlet	9l/min at 3 bar	75700
Wall-mounted version - upward outlet	9l/min at 3 bar	75702
Single-hole version - dual control	9l/min at 3 bar	75712
Single-hole version with pull-out spray shower head	9l/min at 3 bar	75714
Single-hole version with pull-out spray shower head with smooth black hose	9l/min at 3 bar	75731

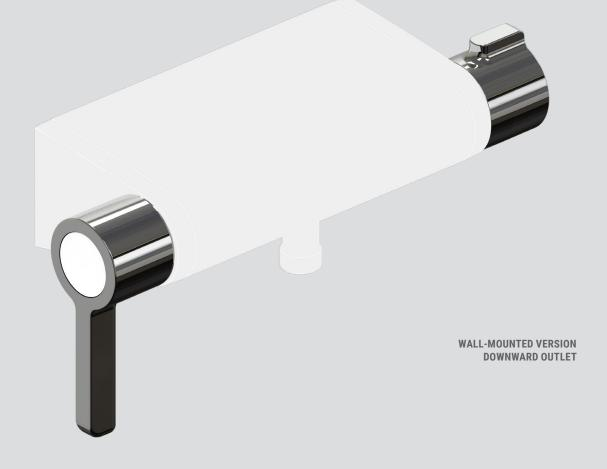
### ACCESSORIES

Downward spout - projection 200 mm	75704
Upward spout - projection 125 mm	75705
Ergonomic flow rate lever - length 120 mm	75706

The new generation of SANIFIRST<sup>®</sup> thermostatic mixers makes use of unique patented MasterMix<sup>®</sup> technology, which **limits the risks of burns and infection** for both patients and care workers. Now available as a whole collection:

- washbasins (with or without pull-out spray shower head)
- wall-mounted showers (top and bottom outlet)
- shower tablets (mechanical and TOUCH<sup>®</sup> sensitive)
- PRESTOTEM<sup>®</sup> 2 **shower panels** (mechanical and TOUCH<sup>®</sup> sensitive)







### **PRESTO** LES ROBINETS PRESTO S.A.



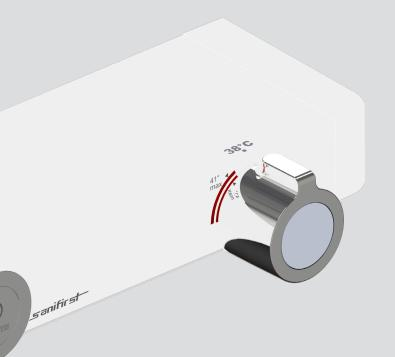
7, RUE RACINE 92542 MONTROUGE CEDEX - FRANCE Tel.: +33 (0)1 46 12 34 56 | Fax: +33 (0)1 47 35 69 82 Email: adv.export@presto.fr

-----

www.presto.fr | www.presto-group.com

### SANIFIRST

47, IMPASSE DES CHAGNES 16160 GOND-PONTOUVRE – FRANCE www.sanifirst.com f y in



TOUCH<sup>®</sup> SHOWER TABLET DOWNWARD OUTLET



FIND OUT MORE ABOUT MASTERMIX® MIXERS RANGE Photos credits: © spotmatikphoto, © Piotr Marcinski, © WavebreakMedia, © Yuri Arcurs, © Tyler Olsen - Fotolia / © tverdohlib - Adobe Stock Code Z555.7-01 – Edition January 2020